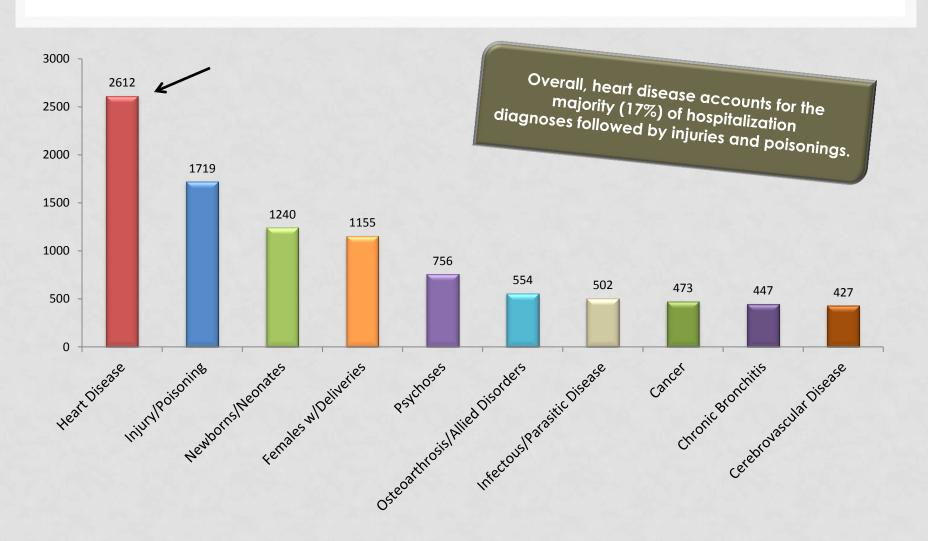
Bay County Community Health Assessment Results – 2012 Morbidity and Mortality

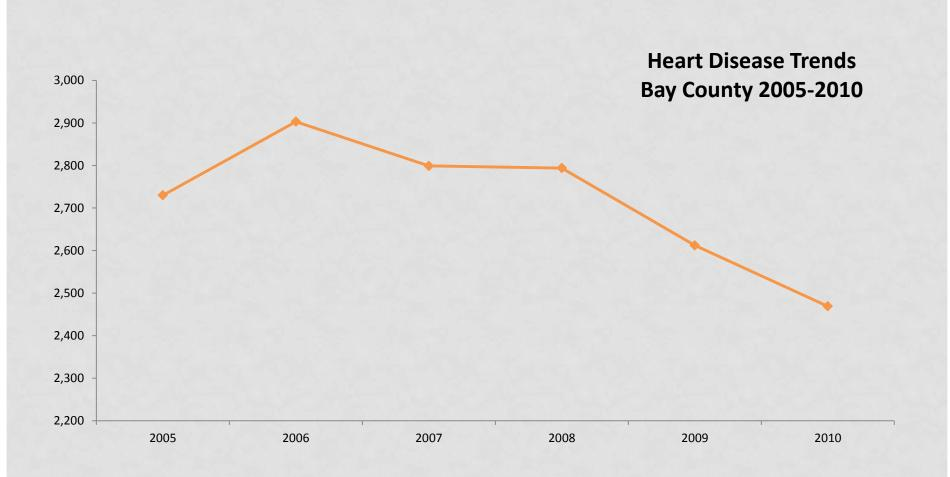
PRESENTED TO:
BAY COUNTY EXECUTIVE AND ADMINISTRATION
DECEMBER 18, 2012

Morbidity - Hospitalizations

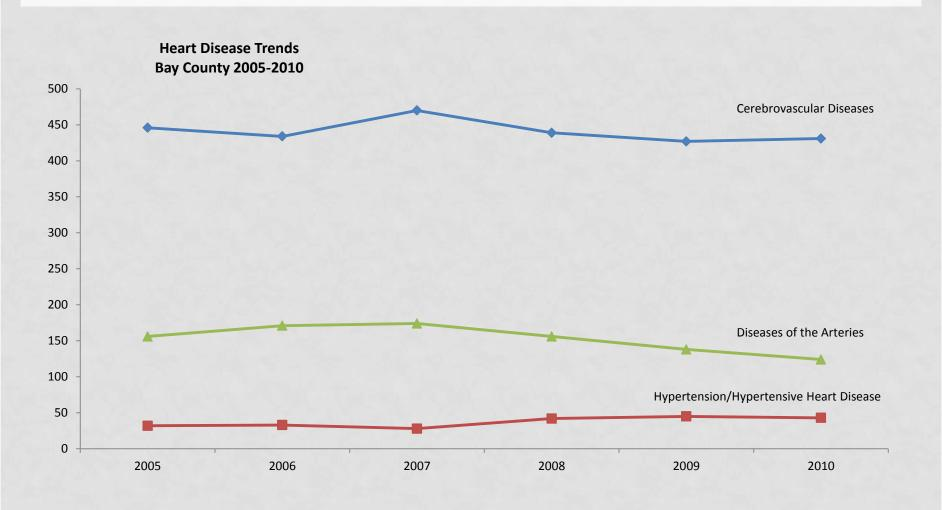
Diagnoses for Hospitalizations



Heart Disease Diagnosis Hospitalization Trends Bay County 2005-2010



Heart Disease Diagnosis Hospitalization Trends Bay County 2005-2010



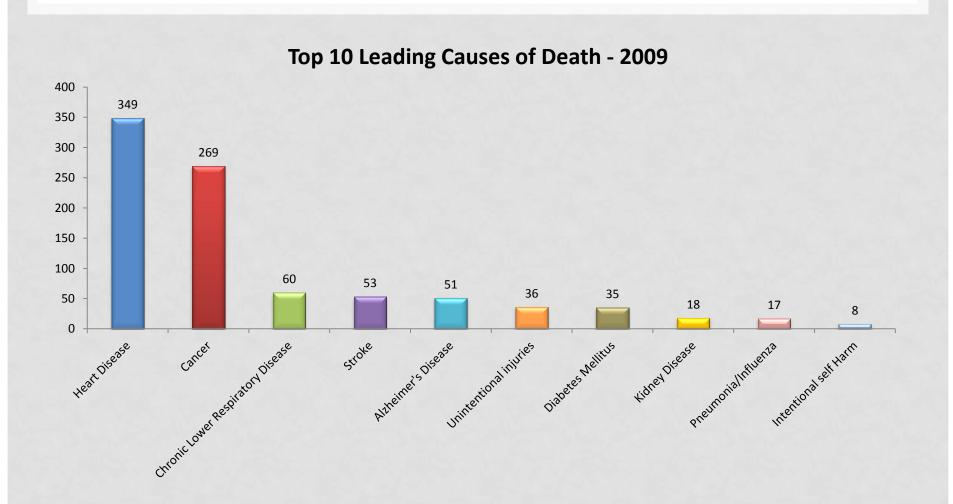
Leading In-Patient Hospitalizations Top Five For Bay County

• 18 and under		• Ages 19 – 44	
 Newborns & Neonates 	1,240	 Females with Deliveries 	1,120
 Injury and Poisoning 	97	 Psychosis 	388
 Pneumonia 	76	 Injury & Poisoning 	344
 Psychosis 	52	 Intervertebral Disc Disorder 	100
 Asthma 	52	 Heart Disease 	95
 Ages 45-64 Heart Disease Injury & Poisoning Osteoarthritis & Allied Disorders Cancer Chest Pain 	666515230199189	 Ages 65 + Heart Disease Injury & Poisoning Osteoarthritis & Allied Disorders Cerebrovascular Diseases 	1,843 762 762 279
		 Chronic Bronchitis 	258
lichiaan Donartment of Community Health 2000			

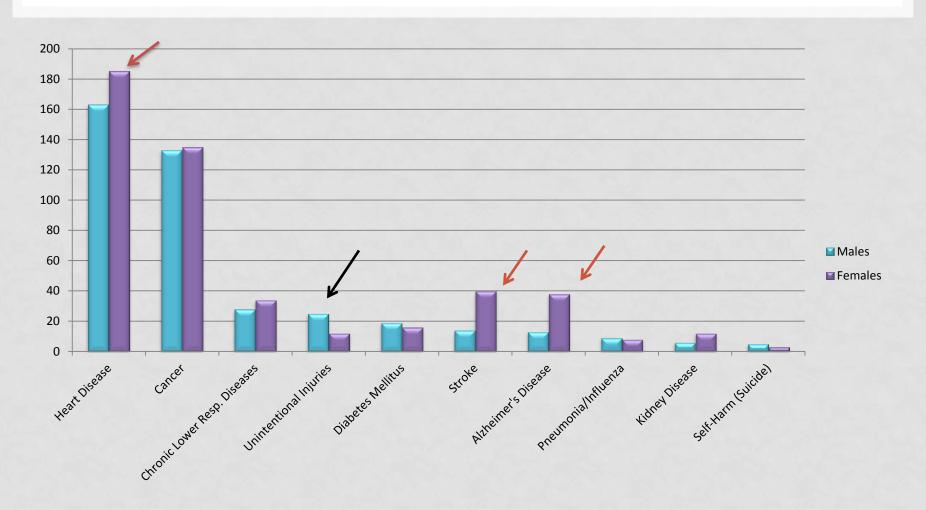
Michigan Department of Community Health - 2009

Mortality

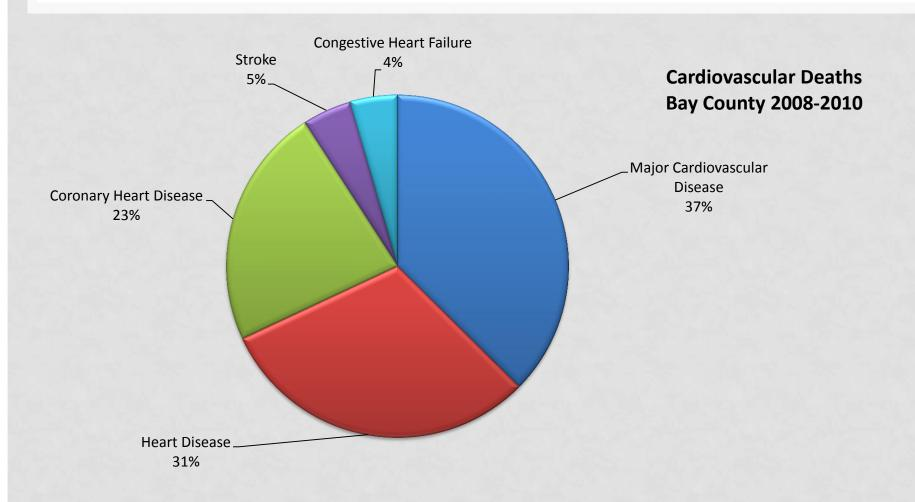
Overall Top 10 Leading Causes Of Death



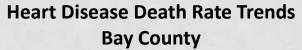
Leading Causes of Death by Gender Bay County 2009

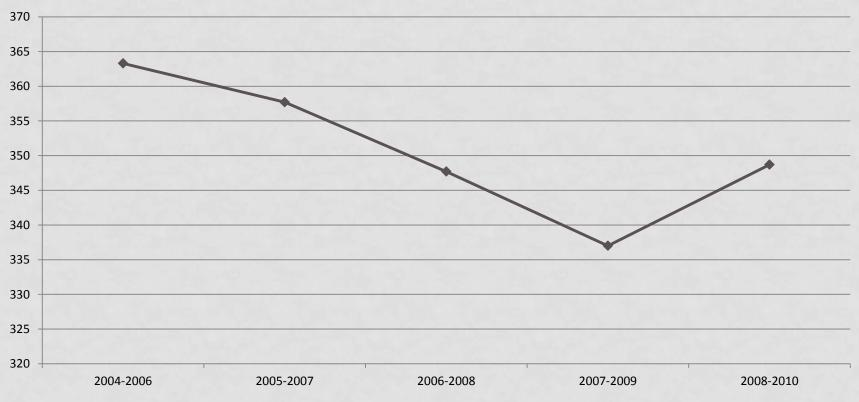


Average Percent of Cardiovascular Deaths

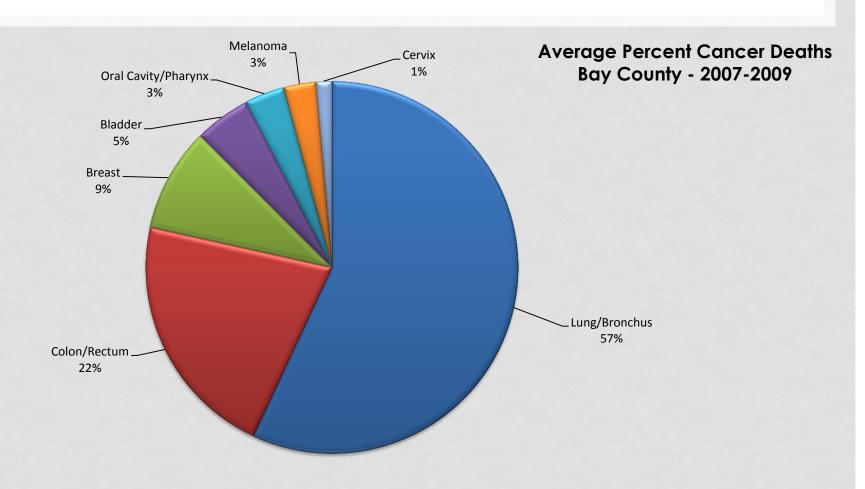


Heart Disease Death Rates (3 Year Trends)

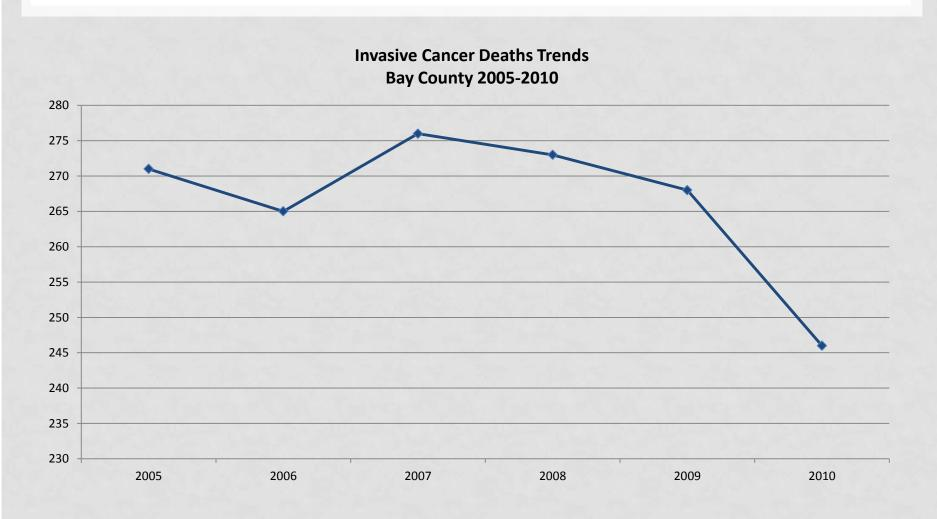




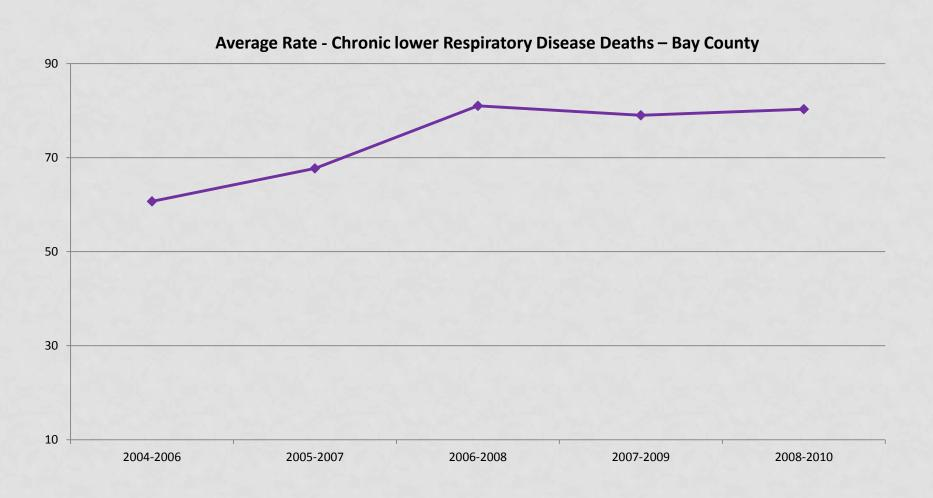
Deaths From Cancer Type



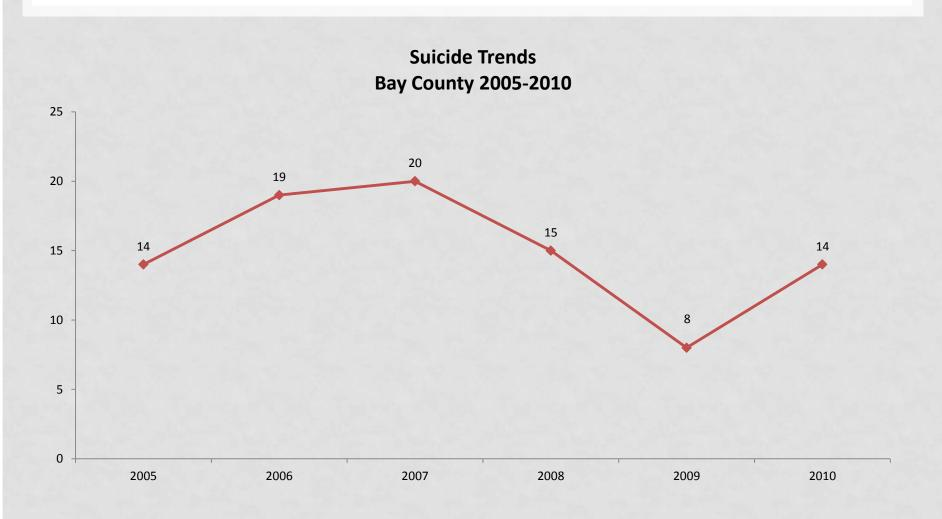
Cancer Death Trends



Bronchitis Death Rates (3 Year Trends)



Suicide Trends In Bay County 2005-2010



Most Important Healthcare Need

- Prevention and Wellness 45%
 (Includes annual checkups, health screenings and diet & exercise)
- Primary Care 9%
 (Good doctors...That care...Listen...Don't pass off my concerns as me just getting older)
- Affordable Healthcare and Prescriptions 8%
- Mental Health 3%

- What (Other) Services Would You Like to See in The Community?
 - Prevention and Education Services 23%
 - Free/Low Cost Dental Services or Clinics 18%
 - Mental Health Services 13%
 - Qualified Physicians 7%



"In the junior high, part of the junior high, they establish an office; a doctor's office where families go, general practitioner...or even an urgent care that is centralized out of you know one of the schools."

-Father

"I mean it's amazing how many services are available through the county that not that many people know of to take advantage of."

-Man

"I always thought the health department should come to the school for immunizations."

-Teacher/Administrator

"I think the successes we've had, when we try alone as a school we fail and when the health department does an initiative, no offense, but they fail. But whenever we work together then it works. So that's where we have the captive audience, you guys have the services. So come to our place and let's work together on this."

-Teacher/Administrator

"I think that um they need to show people how to cook. I don't think people know how to cook anymore. They don't know how to make homemade food and that is so much more healthier than going in the frozen food section and buying all that premade food."

-Mother

"I agree with you on that. We had a friend that I gave one of our hams to when we had one of our pigs slaughtered, and she called me, she's like there's no directions."

-Mother

- Bay County has an aging population with the largest growth among 55-74 year olds.
- More people are obtaining an associates or bachelors degree.
- There was a significant increase in the number of people below the poverty level.
 - We are seeing a significant increase in people on state assistance.

- There is a correlation between education and receiving preventive health care.
- There is a correlation between income and receiving preventive health care.

Higher Education = Better Employment = Higher Income = Better/More Health Insurance = Better Health Outcomes

- Women tend to seek preventive health care more than men, especially unmarried men.
- The majority of the adult population say their health is good or very good, yet adult obesity is climbing at an alarming rate, 26% smoke and 20% drink heavily or binge drink.

- Those who described their health as good or very good had fewer poor mental health days.
- People are not seeking mental health treatment.
- Bay County does not have enough physicians or mental health professionals.
- Prevention is priority for Bay County residents across the spectrum.

- Risk factors for the leading causes of death
 - Obesity (inactivity, unhealthy eating)
 - High Blood Pressure
 - High Cholesterol
 - High Blood Sugar
 - Smoking
- The top 3 causes of death for Bay County (heart Disease, Cancer and Chronic Lower Respiratory Disease, as well as Diabetes and Kidney Disease) can be reduced by reduced by taking preventive measures.

So...What Are We Going To Do About It???

- Community Health Improvement Plan
 - Determine Priority Areas
 - Identify existing programs and services that address these issues
 - Identify gaps in programs and services
 - Create a plan of action

Community Meeting on January 24, 2013 at the DoubleTree in Bay City from 8:00am – 12:00pm